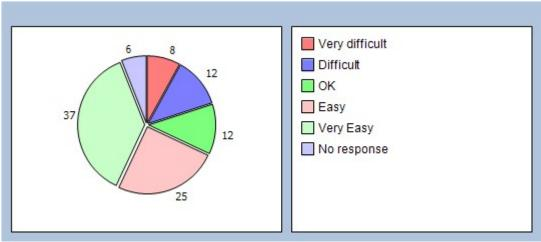
# Park Avenue Medical Centre PPG Patient Questionnaire Mar 2014

Number of Responses:24

# PPG Patient Questionnaire Mar 2014

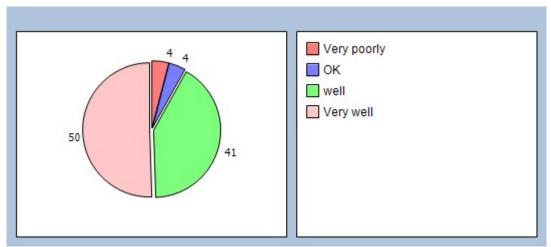
#### 1. How easy was it to get an appointment with your GP

Very difficult 8% Difficult 12% OK 12% Easy 25% Very Easy 37% No response 6%



#### 2. How were you received by the reception staff?

Very poorly 4% poorly 0% OK 4% well 41% Very well 50%

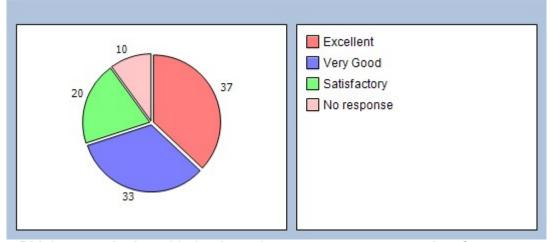


- 3. Are there any improvement you would like made in the waiting areas?
- 4. Are there any other services you feel the Practice should offer
- 5. If you were unable to get an appointment with a GP within a few days where would you go to get advice?

Pharmacy 54%
Call 111 16%
A&E 16%
Drop in centre 4%
Other 0%

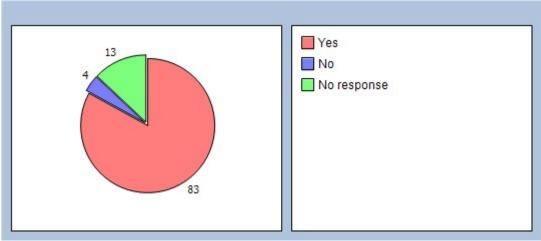
6. How was you experience at the surgery today?

Excellent 37%
Very Good 33%
Satisfactory 20%
Disappointing 0%
No response 10%



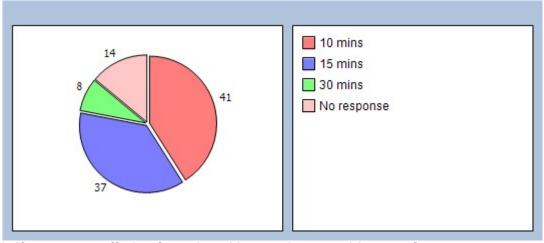
7. Did the consultation with the doctor/nurse meet your expectations?

Yes 83% No 4% No response 13%



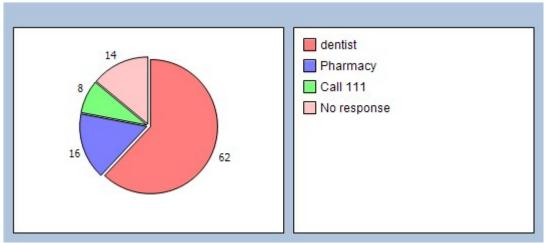
## 8. How long did you have to wait in the surgery to see the GP/Nurse?

10 mins 41% 15 mins 37% 30 mins 8% Longer 0% No response 14%



## 9. If you were suffering from dental issue where would you go?

GP 0%
Nurse 0%
dentist 62%
Pharmacy 16%
Call 111 8%
A&E 0%
Drop in Centre 0%
No response 14%



10. If you were suffering from a cough or cold where would you go?

GO 16% Nurse 4% Pharmacy 66% Call 111 A&E 0% Drop in Centre 0% No response 14%

