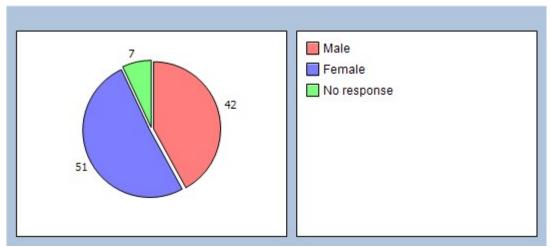
Park Avenue Medical Centre Patients' Survey Sep 16

Number of Responses:128

Patients' Survey Sep 16

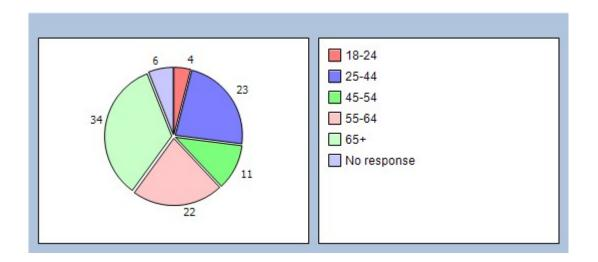
1. Sex. Are you?

Male 42% Female 51% No response 7%



2. Age Group

18-24 4% 25-44 23% 45-54 11% 55-64 22% 65+ 34% No response 6%

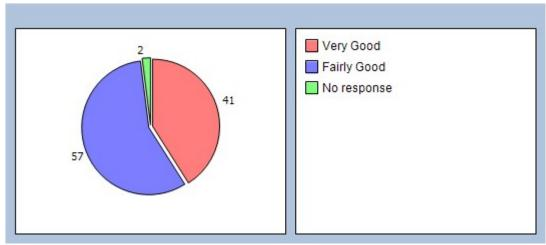


Part 1: The Present Standard of Service

1. Opening Hours - Mon to Fri 8.00 - 18.30 (Tue Opening 7.30 am) One Saturday/month.

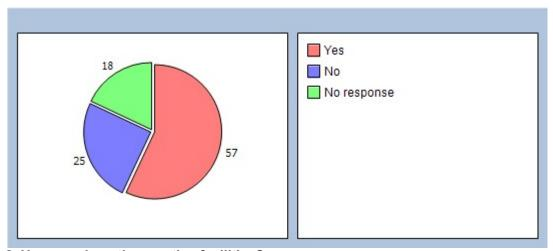
1a. Are these

Very Good 41%
Fairly Good 57%
Unsatisfactory 0%
Poor 0%
No response 2%



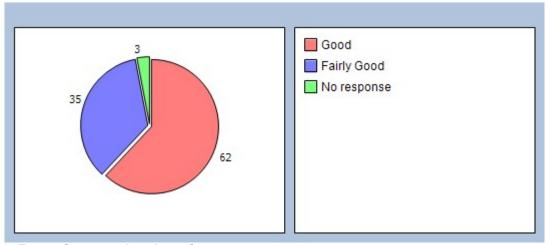
1b. Would you like Saturday opening to be fixed to a certain one/month?

Yes **57%**No **25%**No response **18%**



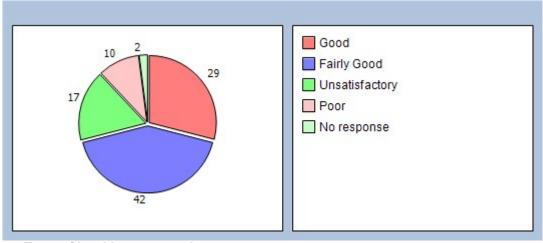
2. How good are the practice facilities?

Good 62% Fairly Good 35% Unsatisfactory 0% Poor 0% No response 3%



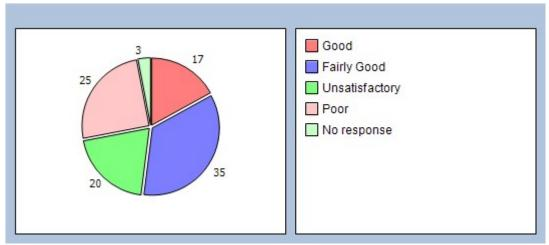
3. Ease of contact by phone?

Good 29% Fairly Good 42% Unsatisfactory 17% Poor 10% No response 2%



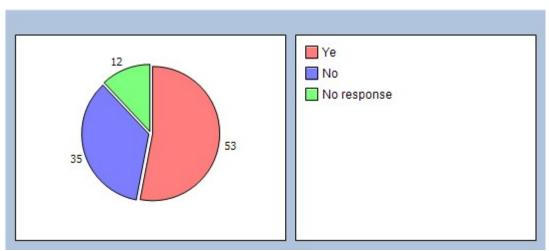
4a. Ease of booking an appointment

Good 17% Fairly Good 35% Unsatisfactory 20% Poor 25% No response 3%



4b. Are you aware of the online booking facility (and ordering of prescriptions) available to patients, if requested & photo ID produced?

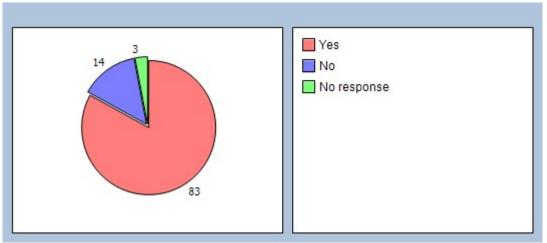
Ye **53%**No **35%**No response **12%**



4c. Are you aware of the triage/call back service when an appointment that day is not readily available?

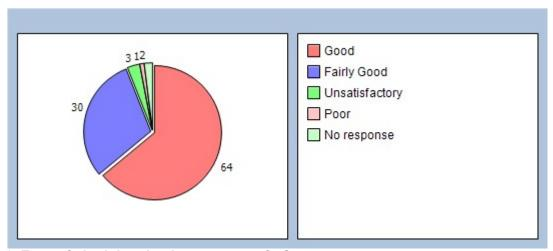
Yes **83%**No **14%**

No response 3%



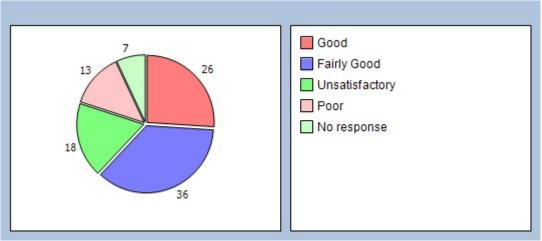
5. Helpfulness of Receptionists?

Good 64% Fairly Good 30% Unsatisfactory 3% Poor 1% No response 2%



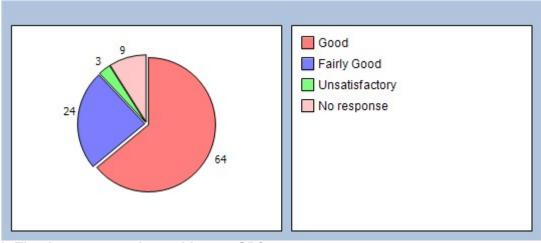
6. Ease of obtaining the doctor you prefer?

Good 26% Fairly Good 36% Unsatisfactory 18% Poor 13% No response 7%



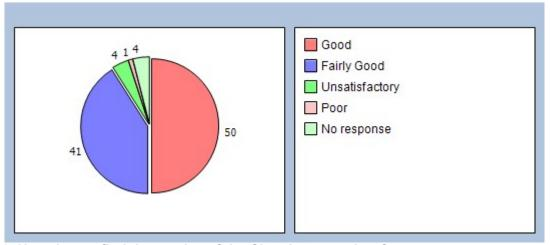
7. How good is your doctor at listening?

Good 64%
Fairly Good 24%
Unsatisfactory 3%
Poor 0%
No response 9%



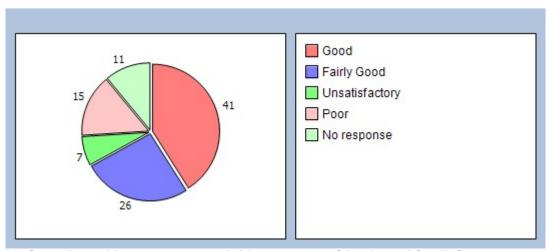
8. The time you are given with your GP?

Good 50% Fairly Good 41% Unsatisfactory 4% Poor 1% No response 4%



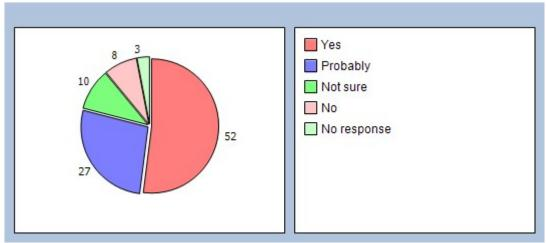
9. How do you find the service of the Chemists next door?

Good 41% Fairly Good 26% Unsatisfactory 7% Poor 15% No response 11%



10. Overall would you recommend this surgery to friends and family?

Yes 52% Probably 27% Not sure 10% No 8% No response 3%

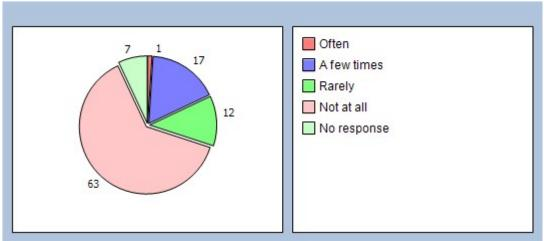


11. Your Comments and suggestions

Part 2: Alternative Sources of help and Advice

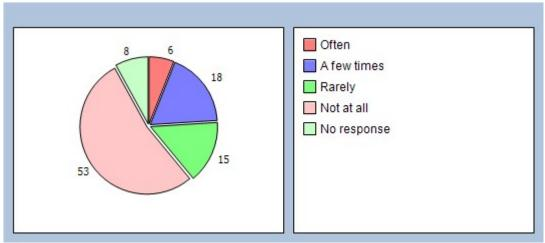
1. The Medical Centre has a website: www.parkavenuemedicalcentre.co.uk. Have you used this site to obtain information or advice?

Often 1% A few times 17% Rarely 12% Not at all 63% No response 7%



2. The main NHS website is that of NHS Choices: WWW.nhs.net. Here there is a great deal of health related help and information, and you can rate the practice. Have you used it?

Often 6% A few times 18% Rarely 15% Not at all 53% No response 8%

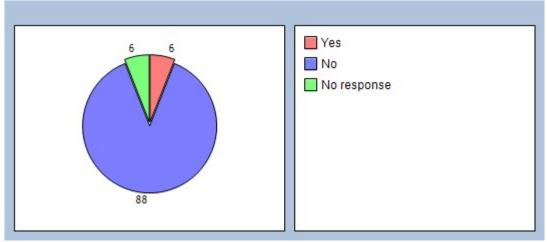


Part3 The meeting of Particular Needs

General Lifestyle

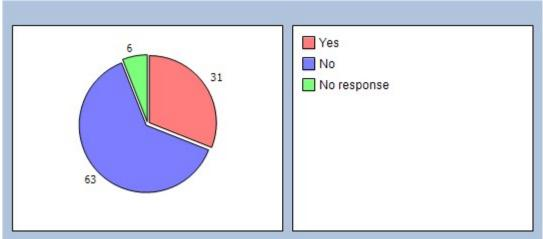
1. Are you a smoker who would like to access help, provided by the practice to give up smoking?

Yes 6% No 88% No response 6%



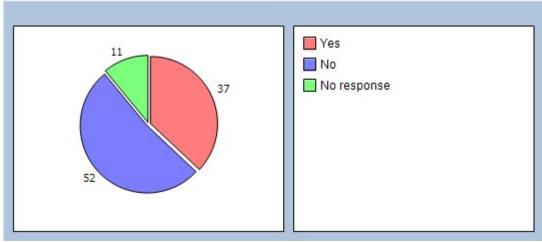
2 a. Are you worried about your weight, feel emotionally unwell, or have other worries which are likely to affect your health?

Yes 31% No 63% No response 6%



2 b. Are you aware of Wellbeing services such as First For Wellbeing (details available from the practice) which are there to help with such health-affecting issues?

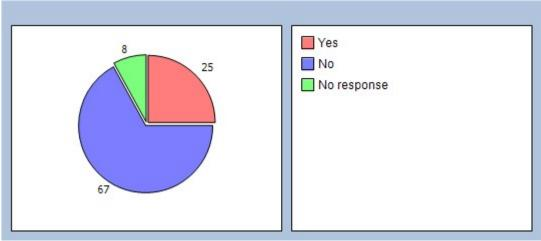
Yes 37% No 52% No response 11%



Personal Difficulties

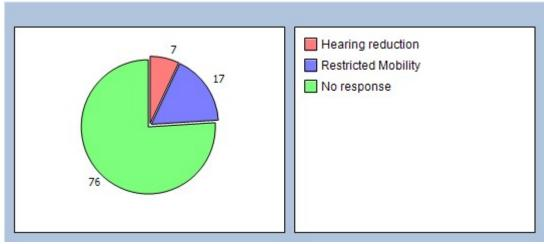
1. Do you have a physical Difficulty?

Yes 25% No 67% No response 8%



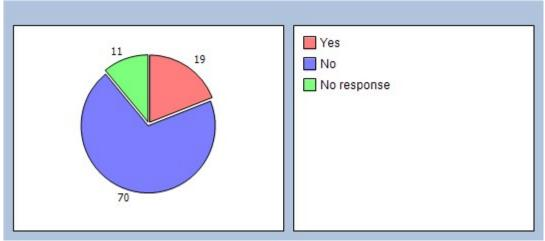
2. If so which of these applies to you?

Visual Impairment 0% Hearing reduction 7% Restricted Mobility 17% No response 76%



3. Do you or someone who you accompany have insufficient knowledge of English to understand the doctor or nurse?

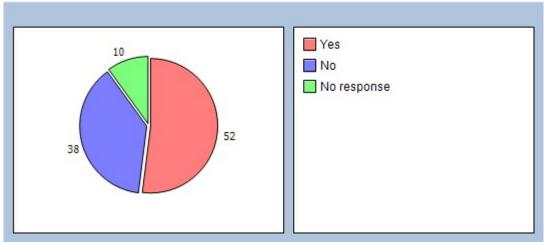
Yes 19% No 70% No response 11%



Long-Term Medical Conditions

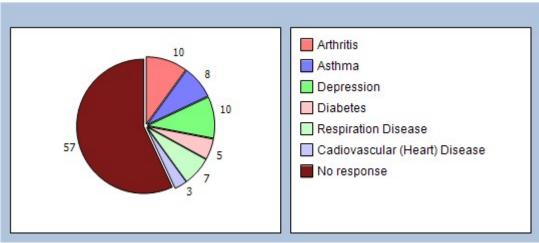
1. Do you suffer from a long-term Medical Condition?

Yes 52% No 38% No response 10%



2. If so, which of these do you suffer from?

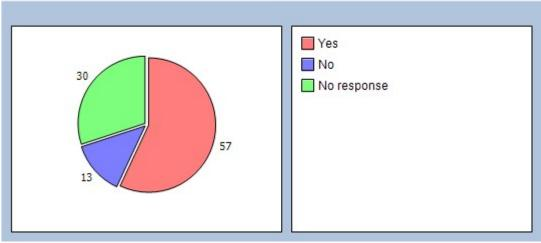
Arthritis 10%
Asthma 8%
Depression 10%
Diabetes 5%
Respiration Disease 7%
Kidney Disease 0%
Cadiovascular (Heart) Disease 3%
No response 57%



Other please specify

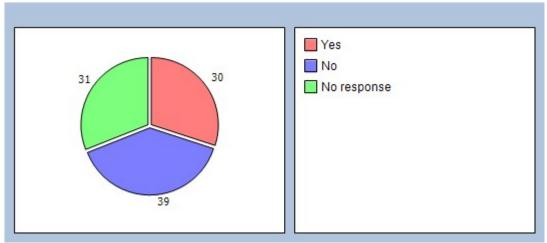
3. Do you feel that you have received sufficient advice or direction to sources of information on your condition from your doctor or nurse?

Yes 57% No 13% No response 30%



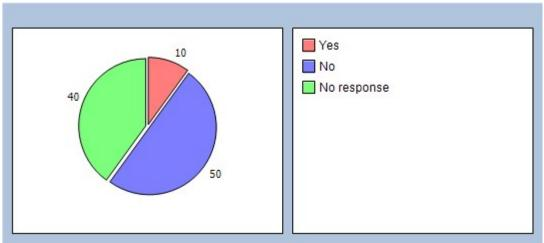
4. Have you been directed to other sources of help or a support or self-help group?

Yes 30% No 39% No response 31%



4. If not, would attending such a group be of use to you?

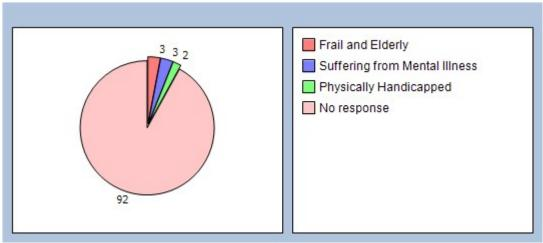
Yes 10% No 50% No response 40%



Caring for others

1. If you are a carer for someone else could you indicate which of these categories applies to the person you care for?

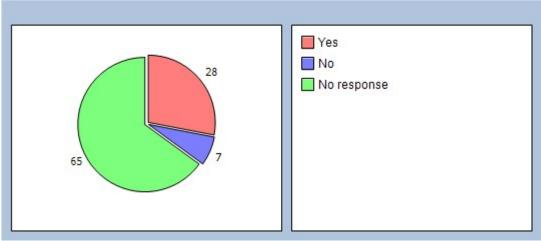
Frail and Elderly 3%
Suffering from Mental Illness 3%
Physically Handicapped 2%
Living with Learning Difficulties 0%
Other (please give details) 0%
No response 92%



Which other category applies to the person you care for?

2. Do you feel that you have received sufficient advice or direction to sources of advice to help you from your doctor?

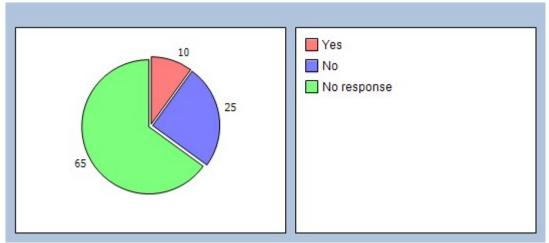
Yes 28% No 7% No response 65%



3. Do you need to be directed to other sources of help such as a support or self-help group?

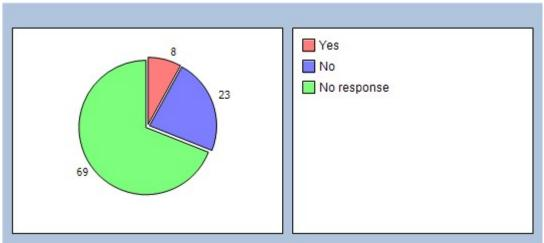
Yes 10% No 25%

No response 65%



5. If you are not attending a self-help group, do you think one would be beneficial to you?

Yes 8% No 23% No response 69%



6. Are you a young carer, or know a young carer who might need support?

Yes 1% No 39% No response 60%

